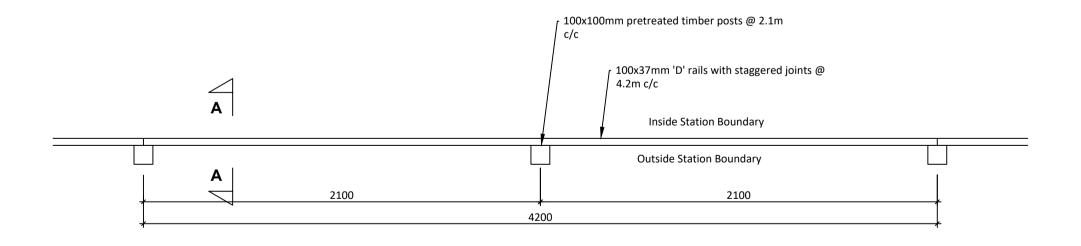
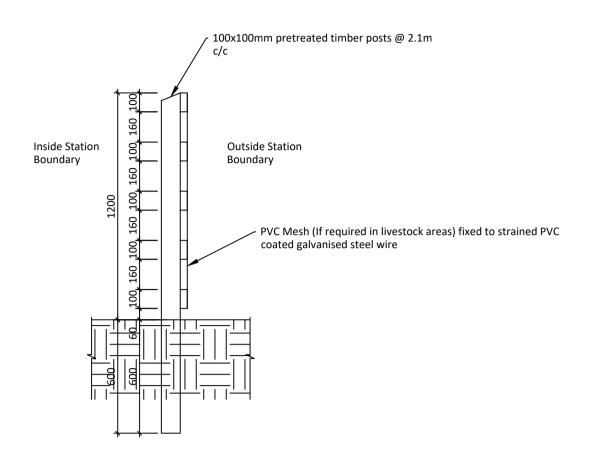



TIMBER POST & RAIL FENCING - ELEVATION VIEW



TIMBER POST & RAIL FENCING - PLAN VIEW



TIMBER POST & RAIL FENCING - SECTION VIEW



TIMBER POST & RAIL FENCING - ISOMETRIC VIEW

Notes:

1. MEASUREMENTS SHOWN ARE IN MM, UNLESS INDICATED OTHERWISE

2. DRAWING FOR PLANNING PURPOSES ONLY

